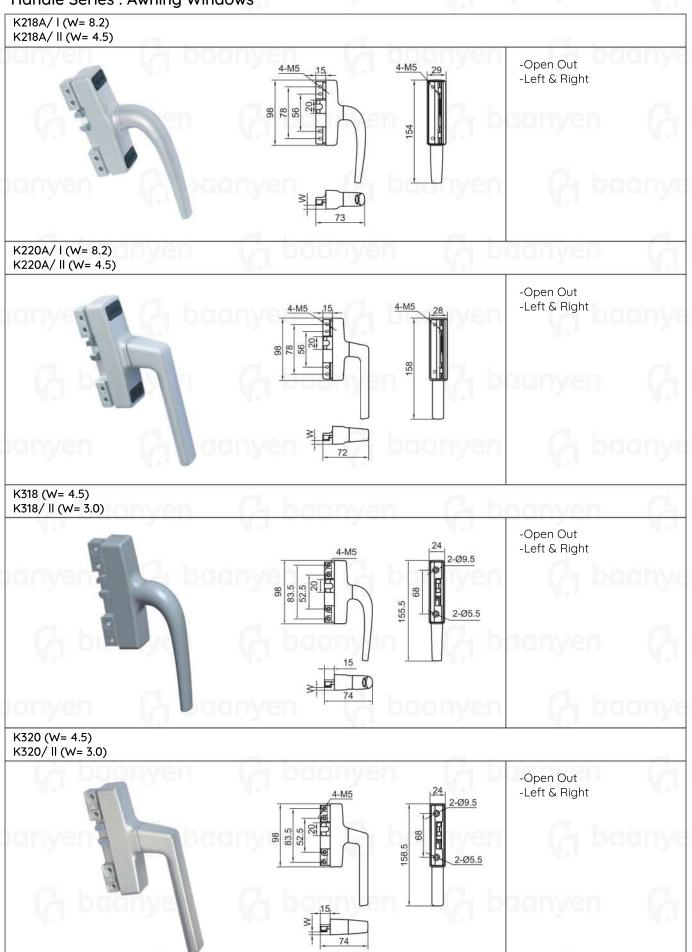


## Handle Series : Awning Windows

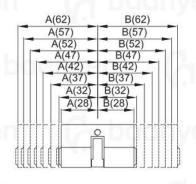




# **Door Cylinder Series**



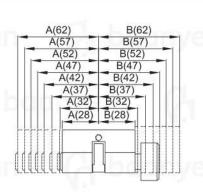




- A : Length from outside to center
- B : Length from inside t o center

#### KILAB/T

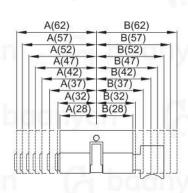




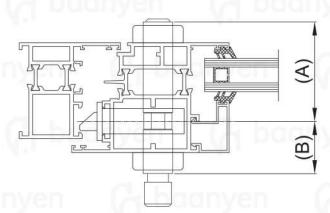
A : Length between key & cylinder center B: Length between knob & cylinder center

### KILAB/H





A: Length between key & cylinder center B: Length between knob & cylinder center



### Configuration Introduction

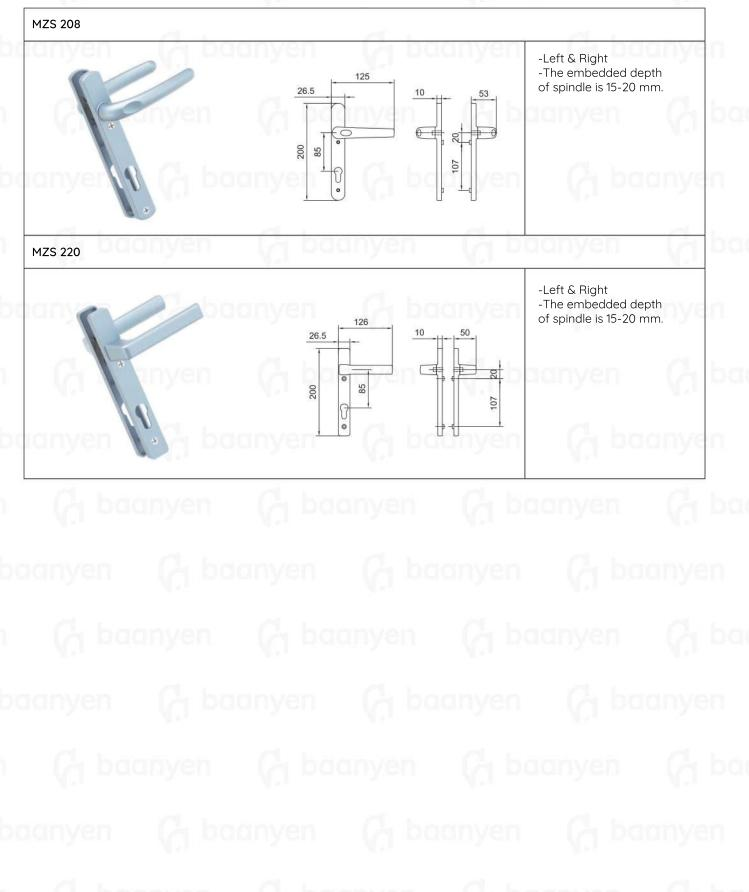
According to the left drawing to confirm the length of A and B when select the cylinder:

A: Length between key & cylinder center

B: Length between knob & cylinder center




Door Handle Series: Casement Door





Window Lock Series : Sliding Window



n (1 baanyen (1 baanyen (1 baanyen (1 ba baanyen (2 baanyen (2 baanyen (2 baanyen



Door Lock Series: Sliding Door

